Fortugos	
Features	115°C Maximum Case Temperature
	 -40°C MinimumTemp.
ICE	Built-in FCC/EN55022 Class B Filter
ICE	• 2:1 Wide Input Voltage Range
Technology*	Six Sided Shielded Enclosure
recimology	Ribbed or Baseplate Case Styles
	Min. Efficiency 87%
	3kVDC Isolation
	Low Quiescent Current

Description


The RPP30 series 2:1 input range DC/DC converters are ideal for high end industrial applications and COTS Military applications where a very wide operating temperature range of -40°C to +115°C is required. Although the case size is compact, the converter contains a built-in filter EN55022 Class B / FCC Level B without the need for any external components. The RPP30 is available in two case styles: the ribbed case and the baseplate case for high vibration, bulkhead-mounting or for passive cooling applications. They are UL-60950-1 certified.

Selection Guide 12	2V, 24V and 48V Ir	nput Types		
Part Number	Input Range VDC	Output Voltage VDC	Output Current mA	Efficiency ⁽²⁾
RPP30-123.3S	9-18	3.3	8500	87%
RPP30-1205S	9-18	5	6000	89%
RPP30-1212S	9-18	12	2500	88%
RPP30-1215S	9-18	15	2000	89%
RPP30-1224S	9-18	24	1250	89%
RPP30-243.3S	18-36	3.3	8000	87%
RPP30-2405S	18-36	5	6000	89%
RPP30-2412S	18-36	12	2500	88%
RPP30-2415S	18-36	15	2000	89%
RPP30-2424S	18-36	24	1250	88%
RPP30-483.3S	36-75	3.3	8000	88%
RPP30-4805S	36-75	5	6000	89%
RPP30-4812S	36-75	12	2500	89%
RPP30-4815S	36-75	15	2000	89%
RPP30-4824S	36-75	24	1250	88%
RPP30-1212D	9-18	±12	±1250	88%
RPP30-1215D	9-18	±15	±1000	89%
RPP30-1224D	9-18	±24	±625	89%
RPP30-2412D	18-36	±12	±1250	88%
RPP30-2415D	18-36	±15	±1000	89%
RPP30-2424D	18-36	±24	±625	88%
RPP30-4812D	36-75	±12	±1250	89%
RPP30-4815D	36-75	±15	±1000	89%
RPP30-4824D	36-75	±24	±625	88%

POWERLINE+ DC/DC-Converter with 3 year Warranty



30 Watt 2:1 Single & Dual Output



UL-60950-1 Certified E224736



* ICE Technology

ICE (Innovation in Converter Excellence) uses state-of-the-art techniques to minimise internal power dissipation and to increase the internal temperature limits to extend the ambient operating temperature range to the maximum. Refer to Application Notes

** add suffix for case options

SUFFIX INFORMATION

none = Standard Ribbed Case

-B = Baseplate Case

For other CTRL logic (-1), case style (-F) or low temperature options (-L, -M, -T) please contact RECOM for availability.

POWERLINE+ DC/DC-Converter

RPP30-5_D Series

Specifications (typical at nominal input and 25°C unless otherwise noted) Input Voltage Range	12\/ nomin	al input	9-18VD0
niput voitage hange	12V nomina 24V nomina		9-18VD 18-36VD
	48V nomina		36-75VD
Under Voltage Lockout	12V input	DC-DC ON (min.)	8.5VD
Shadi Yolago Lookoat	121 mput	DC-DC OFF (max.)	8VD
	24V input	DC-DC ON (min.)	17.5VD
		DC-DC OFF (max.)	17VD
	48V input	DC-DC ON (min.)	35VD0
		DC-DC OFF (max.)	34VD0
Input Filter			Common Mode EMCType
Input Surge Voltage (100 ms max.)	12V, 24V In	nput	50VD(
	48V Input		100VD0
Start Up Time		n and constant resistor load	20ms typ., 50ms max
Remote ON/OFF (4)	DC-DC ON DC-DC OFF	=	Open or 3.0V < Vr < 5.5 Short or 0V < Vr < 1.2
Remote OFF input current	Nominal in		2mA typ
Output Power			30V
Output Voltage Accuracy	50% Load	and nominal Vin	±1.5%
Voltage Adjustability	Single Outp		±109
Minimum Load	- 5 1	,	09
Line Regulation	low line, hig	gh line at full load	±0.3%
Load Regulation	10% to 100	0% full load	±0.5%
Cross Regulation (10% <> 100% Load)	Dual Outpu	its only	3% typ./ 5% max
Ripple and Noise (20MHz bandwith limited) (measured with 1µF capacitor across outputs)	3.3V, 5V All others		100mVp-p typ 1% p-p Vout typ
Temperature Coefficient			±0.04%/°C max
Transient Response	25% load s	step change	800µ
Over Load Protection	% of full loa	ad at nominal Vin	120% typ
Short Circuit Protection			Power Limit, automatic recover
Output Over Voltage Protection (refer to block diagram in Application Notes)		Converter shut	down if Vout > Vout nominal + 20% typ
Isolation Voltage		Rated at 2250VDC/1 mi	nute, Flash tested at 3000VDC/1 secon
Isolation Resistance			10MΩ mir
Isolation Capacitance (refer to block diagram in Application Notes)			3000pF max
Operating Frequency			260kHz ± 40kH
Operating Temperature Range	Ambient, Fi	ree Convection	-40°C to see Calculation (Note 7
Maximum Case Temperature			+115°
Storage Temperature Range			-55°C to +125°
Over Temperature Protection (refer to block diagram in Application Notes)			internal thermisto
Thermal Impedance (Natural convection)	Ribbed Cas Ribbed Cas	se: Vertical se: Horizontal	7.3°C/Wat 10°C/Wat
Relative Humidity			5% to 95% R
Case Material (7)			Aluminiun
Potting Material			Silicone (UL94-VC

continued on next page

RPP30

POWERLINE+ DC/DC-Converter

RPP30-5_D Series

Specifications (typical at nominal input and 25°C unless otherwise noted)

Weight	Ribbed Case	39g
	Baseplate Case	43g
Packing Quantity		4 pcs per Tube
Safety Standards		certified UL-60950-1, 1st Edition
Thermal Cycling		complies with MIL-STD-810F
Vibration		10-55Hz, 12G, 30 Min. along X, Y and Z
Conducted Emissions	EN55022	Class B
Radiated Emissions	EN55022	Class B
ESD	EN61000-4-2	Perf. Criteria B
Radiated Immunity	EN61000-4-3	Perf. Criteria A
Fast Transient ⁽⁵⁾	EN61000-4-4	Perf. Criteria B
Surge ⁽⁵⁾	EN61000-4-5	Perf. Criteria B
Conducted Immunity	EN61000-4-6	Perf. Criteria A
MTBF calculated according to BELLCORE TR-NWT-000332 ⁽⁶⁾		2195 x 10 ³ hours

Notes :

- 1. Typical values at nominal input voltage and no load/full load.
- 2. Min. values at nominal input voltage and full load.
- The ON/OFF pin voltage is referenced to negative input. The pin is pulled high internally ON/OFF control is standard with positive logic: e.g. RPP30-2405S, RPP30-4805D-B Positive logic: 0= OFF, 1 = ON. The converter will be ON if the CTRL is left open.
- 4. Requires an external 100µF low ESR capacitor to meet EN61000-4-4 and EN61000-4-5
- 5. Case I: 50% Stress, Temperature at 50°C (Ground Benign).
- 6. To ensure a good all-round electrical contact, the baseplate is pressed firmly into place within the aluminium housing. The hydraulic press can leave tooling marks and deformations to both the housing and baseplate. The case is anodised aluminium, so there will be natural variations in the case colour and the aluminium is not scratch resistant. Any resultant marks, scratches and colour variations are cosmetic only and do not affect the operation or performance of the converters.

Example:

$R_{thcase-ambient} = 7.5^{\circ}C/W$ (vertical)	T _{case} = Case Temperature
Rthcase-ambient = 11.5°C/W (horizontal)	Tambient = Environment Temperature
Terre Territient	Pdissipation = Internal losses
R _{thcase-ambient} = T <u>case - Tambient</u> Pdissipation	Pin = Input Power
	Pout = Output Power
$P_{dissipation} = Pin-Pout = \frac{Pout}{n} - Pout$	$\eta = Efficiency$ under given Operating Conditions
	Rthcase-ambient = Thermal Impedance

$$P_{dissipation} = Pin-Pout = \frac{Pout}{n} - Pout$$

Practical Example:

Take the RPP20-1205S with 50% load. What is the maximum ambient operating temperature? Use converter vertical in application.

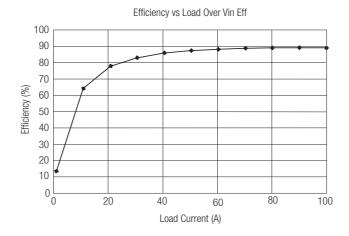
Effmin = 89% @ Vnom	
$P_{out} = 20W$	
$P_{outapp} = 20 \times 0.5 = 10W$	
$P_{dissipation} = \frac{Pout}{\eta} - P_{out}$	$R_{th} = \frac{Tcasemax - Tambient}{P_{dissipation}} \implies> 7.5^{\circ}C/W = \frac{115^{\circ}C - Tambient}{1.36W}$
$\eta = -88\%$ (from Eff vs Load Graph)	$T_{ambient} = \underline{104.8^{\circ}C}$
$P_{\text{dissipation}} = \frac{10}{0.88} - 10 = 1.36 W$	



RPP30-5_D Series

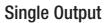
Typical Characteristics

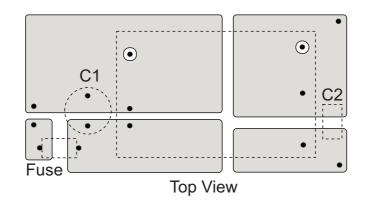
RPP30-4805S



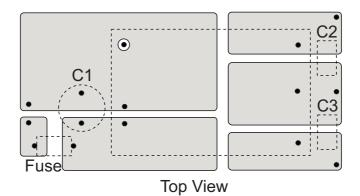
Recommended PCB Layout











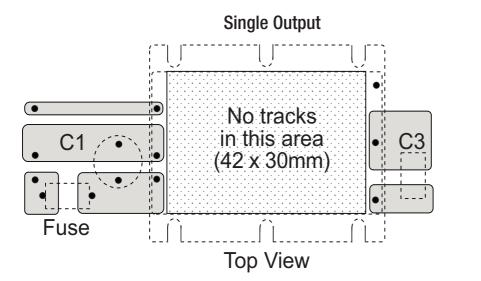
POWERLINE+

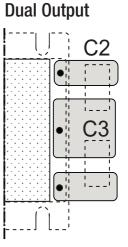
DC/DC-Converter

RPP30-5_D Series

Recommended PCB Layout

Baseplate Case- suggested PCB layout





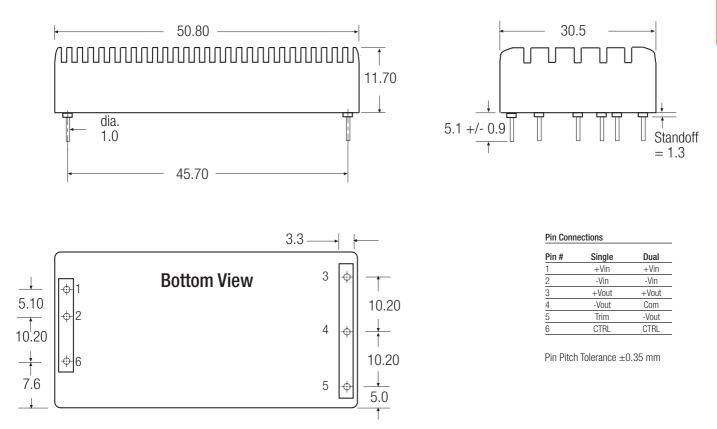
Input Fuse is recommended. Recommended fuse rating = double maximum input current, time delay type. Input Capacitor, C1, is required to meet EN61000 Surge and Fast Transient, otherwise it is not required for normal operation.

Output Capacitors C2/C3 are recommended, but not required for normal operation. Typical capacitor values are 1µF MLCC

To ensure optimum thermal performance, use large areas of copper on the PCB to assist with heat dissipation and mount the converter vertically.

Package Style and Pinning (mm)

Ribbed Case (Standard - no Suffix)

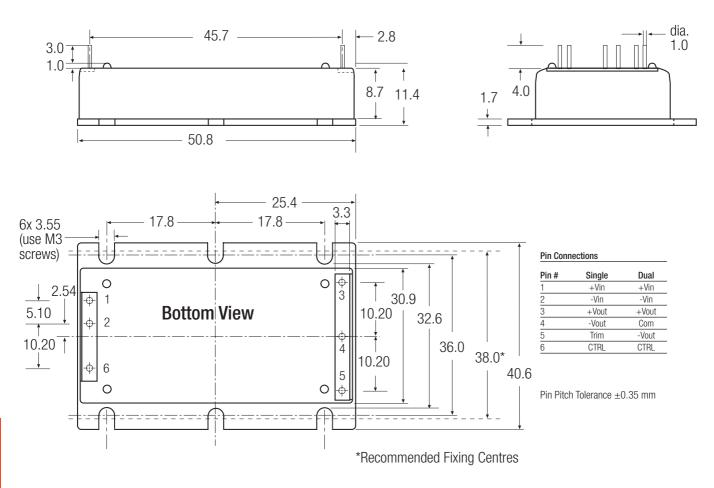




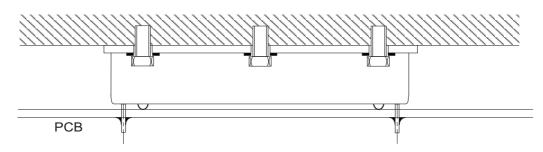
Package Style and Pinning (mm)

RPP30-5_D Series

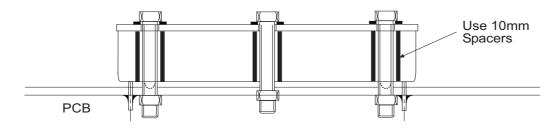
Baseplate Case (-B Suffix)



Baseplate Case Fixing - Mounting onto Heatsink/Bulkhead



Baseplate Case Fixing - Anti Vibration Mounting onto PCB



The product information and specifications are subject to change without prior notice. All products are designed for non-safety critical commercial and industrial applications. The Buyer agrees to implement safeguards that anticipate the consequences of any failures that might cause harm, loss of life and/or damage property.